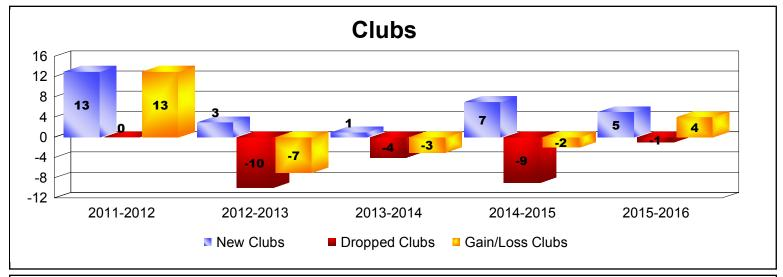
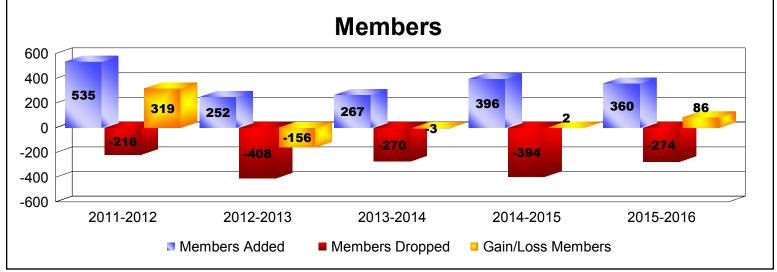
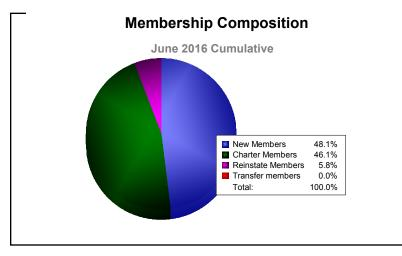
District 301 C

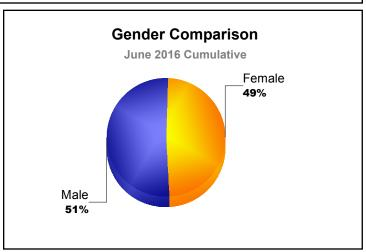
As of June 2016 Cumulative

Year	New Clubs	Dropped Clubs	Gain/ Loss Clubs	New Members	Charter Members	Reinstate Members	Transfer Members	Total Member Added	Total Members Dropped	Gain/ Loss Members
2011-2012	13	0	13	139	268	127	1	535	-216	319
2012-2013	3	-10	-7	134	62	56	0	252	-408	-156
2013-2014	1	-4	-3	129	86	50	2	267	-270	-3
2014-2015	7	-9	-2	162	194	36	4	396	-394	2
2015-2016	5	-1	4	173	166	21	0	360	-274	86
Average	6	-5	1	147	155	58	1	362	-312	50









MBR0065 Page 1 of 1 9/15/2016 10:43:14AM